

A Capital Opportunity A Global Market for Oil & Gas Companies

TMX GROUP

 Toronto Stock Exchange
 TSX Venture Exchange
 TMX Select
 Alpha
 Montréal Exchange
 BOX
 NGX
 Shorcan

 TSX Private Markets
 The Canadian Depository for Securities Limited
 Canadian Derivatives Clearing Corporation
 Shorcan

 TMX Datalinx
 TMX Atrium
 TMX Technology Solutions
 TMX Equicom
 TMX Equity Transfer Services

Disclaimer

This document is for information purposes only. While the information herein is collected and compiled with care, neither TMX Group Limited nor any of its affiliated companies represents, warrants or guarantees the accuracy or the completeness of the information. You agree not to rely on the information contained herein for any trading, legal, accounting, tax, investment, business, financial or other purpose.

This information is provided with the express condition, to which by making use thereof you expressly consent, that no liability shall be incurred by TMX Group Limited and/or any of its affiliates as a result of any errors or omissions herein or any use or reliance upon this information.



Canada and TSX: Strong Fundamentals



Economically stable

- Canada is the fourth largest equity market by float capitalization in the MSCI World Index
- World's soundest banking system
- Lowest debt-to-GDP among G7
- Strong equity culture
- ~\$2.5 trillion in market cap
- \$263 billion in equity capital raised in last 5 years

A dynamic marketplace

- Robust marketplace
- Access to capital
- History of innovation
- Committed to growth



Toronto Stock Exchange

OIL & GAS

Canadian Markets... Global Leaders

In Listed Mining Companies Worldwide

1

st

n Global Mining and Global Gold S&P/TSX Indices

2nd

In the World by Number of Listed Companies In Listed Oil and Gas Companies Worldwide

1 st

st

In Exchange-Traded Funds (ETFs) Originator of the World's First ETF



In Equity Financing

In Listed Clean Technology Companies Worldwide

1 st

In the World by Number of New Listings

th

In Market Capitalization



Toronto Stock Exchange

4

Global Exchange Leader in 2014

	TSX/TSXV	LSE/ AIM	NYSE/MKT	Nasdaq OMX	ASX	Hong Kong Exchanges
Number of Issuers Listed	3,486	2,390	2,466	3,569	2,059	1,752
Quoted Market Value (US\$ Trillions)	2.1	6.6	19.4	8.2	1.3	3.2
New Listings International New Listings	243 12	189 37	166 12	247 N/A	70 10	122 <i>4</i>
Equity Capital Raised (US\$ Billions)	48.3	47.8	178.4	98.8	42.2	120.7
Value Traded (US\$ Trillions)	1.4	N/A	15.9	13.0	0.8	1.5

TN

Toronto Stock

Exchange

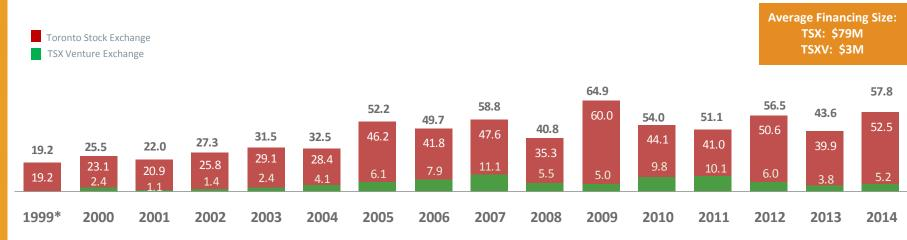
TSX Venture

Exchange

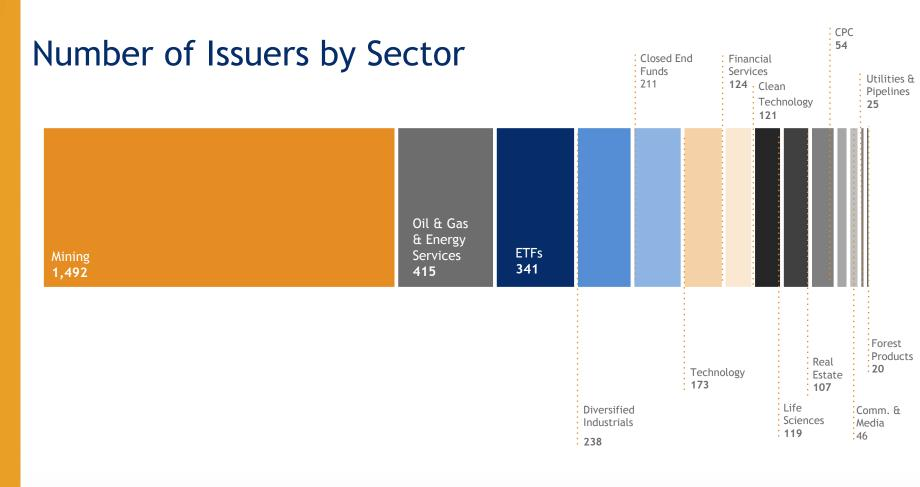
Source: Capital IQ and World Federation of Exchanges, December 2014.

Access to Capital

Toronto Stock Exchange and TSX Venture Exchange Total Financings (C\$ Billions) 1999 - 2014



Diverse Issuer Base




Toronto Stock

Exchange

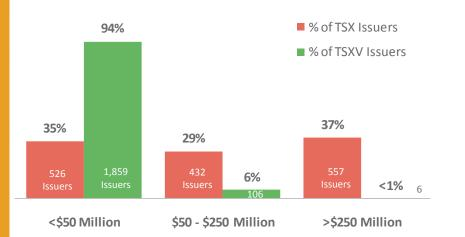
TSX Venture

Exchange

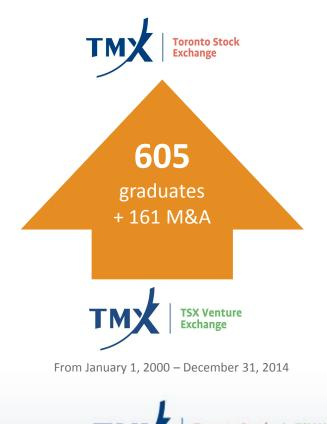


Service at All Stages of Growth

Serving all Market Caps




A Unique Market Structure with Strong Feeder System



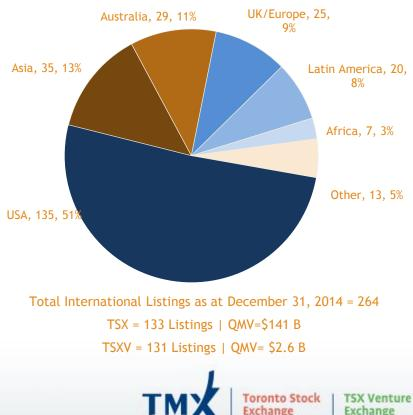
Exchange



The World Lists on TSX and TSXV



TSX and TSXV International Listings by Country/Region



The World Trades on TSX and TSXV



~40%

of daily trading originates from outside Canada

9th

in the world in value traded



Toronto Stock Exchange

Global Leader in Oil & Gas



Oil & Gas by the Numbers

Issuers 108 TSX + 229 TSXV \$311B TSX + \$5B TSXV

\$11.0B

Equity Capital Raised \$9.4B TSX + \$1.6B TSXV

> 248 Number of Financings 66 TSX + 182 TSXV

20 New Listings

8 TSX + 12 TSXV



Toronto Stock | TSX Venture Exchange | Exchange

As at or YTD December 31, 2014.

Leading Growth Markets for Oil & Gas



in listed oil & gas companies globally



of the world's public oil & gas companies

Number of Listed Oil & Gas Issuers

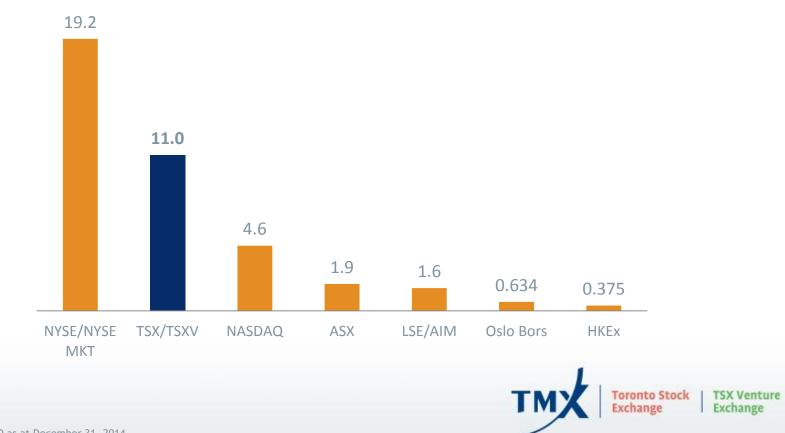




oronto Stock xchange

Access to Capital: 2nd in the World

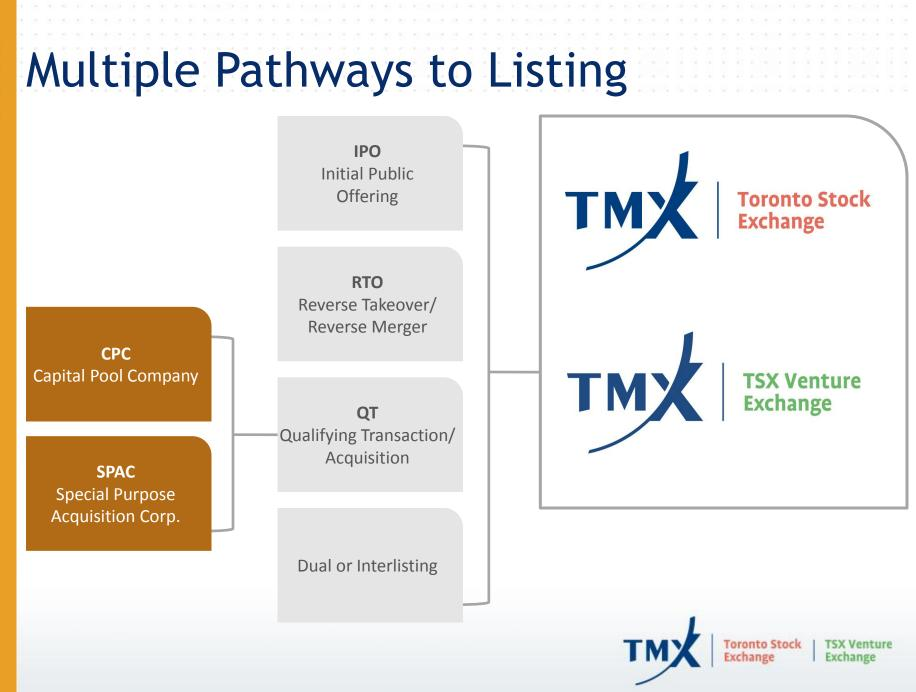
2014 Oil & Gas Equity Capital Raised by Exchange (C\$B)



How to List on TSX and TSXV

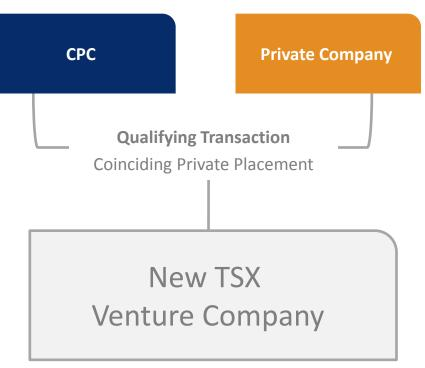


OIL & GAS



Capital Pool Company™ (CPC) Program has a Strong Track Record

Anatomy of a Qualifying Transaction (QT)



Since inception

- 2,422 CPCs were created
- 85% have completed their QT (2,061 companies)

Currently

- 316 graduates now trade on TSX
- 90 of the grads were CPCs
- 46 QTs in 2014

A new clean CPC shell has none of the hidden costs of a shell with previous operating history



ronto Stock change



20.0																																	12
35.8	2.5																																12
52.5																																	- 65 -
8.3																																	1.6
21.3																																	12
33.5	5.2	2.12			200	112			20	1124				2.3			3.5	2.3			1.5								2.3			5.3	- 32
10.0		9.18					(e. 1				(R. 1		90 - J		0				6.04			100		(\mathbf{x})			8 D			6.04			- 100
20.0		8.38		10			88 - S	10			18 - I		81.3		0				6.03			- 36		23			8 D.			6.03			- 16
35.8	2.5	3.3				153				202				3.3			2.5	3.3			1					51.5			3.3				- 55
1.1																																	- 85
- St 3																																	16
21.5																																	12
33.5	5.5	2.32			200	112			20	2124				2.3			3.5	2.3			5.3				202	12.1			2.3			1.5	- 22
10.0		9.18		- 20			8 I	- 22			(R. 1		93 - J		0				6.01			100		20			8 D.			6.01			100

Oil & Gas

Monica Rovers +1 403 218-2805 monica.rovers@tsx.com

Europe & Africa

Graham Dallas +44 20 3194 2580 graham.dallas@tsx.com

Mining

Carlos Espinosa +1 416 947-4477 carlos.espinosa@tsx.com

Diversified Industries

Priya Patil +1 416 947-4710 priya.patil@tsx.com

Innovation

Michael Kousaie +1 416 947-6626 michael.kousaie@tsx.com

Asia

(8610) 6505 5811 asia@tsx.com