TSX Venture Exchange The CPC Program



Why a CPC and not an IPO?

A unique listing vehicle

(

You want to manage the costs of going public and don't need IPO distribution.



Your business would benefit from new investors and directors.



You want immediate access to capital and liquidity.

Billions are raised on TSXV

The Right Size – The Right Structure – The Right Capital



CPC Program: A strong and proven track record

The #1 listing route to TSX Venture Exchange

2,800+

CPCs created

~85%

successfully completed a QT 35%

of grads on TSX are former CPCs

22%

of grads in 2024 began as a CPC 40%

of new listings on TSXV in 2024 were CPCs/QTs \$2.2B

equity capital raised by former CPCs in 2024



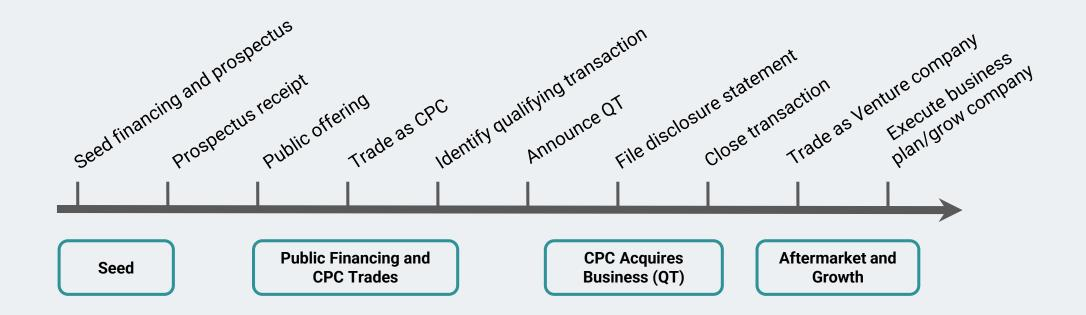
Source: TSX/TSXV Market Intelligence Group. As at December 31, 2024. 4

Listing of CPCs

Seed shares	 Minimum price per seed share: Greater of \$0.05 and 50% of the IPO price Maximum amount of seed capital issued at less than the IPO price is \$1,000,000 Minimum amount from Directors/Officers of the greater of (i) \$100,000; or (ii) 5% of all proceeds Minimum \$5,000 from each Director/Officer
Prospectus	 Minimum \$0.10 per IPO share Minimum of \$200,000
Aggregate gross proceeds	 \$300,000 to \$10,000,000 (seed shares + IPO shares)
Distribution	 500,000 free trading shares; 20% public shareholders; 150 public shareholders; No new Insider unless disclosed in the Prospectus.
Other Criteria	No agreement in principle



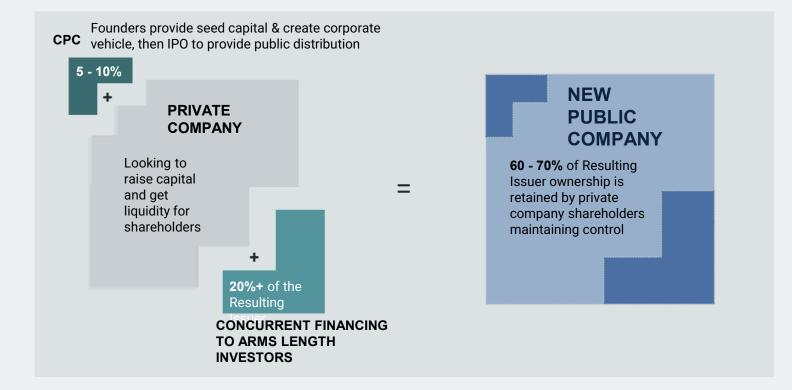
CPC and QT process





Anatomy of a QT

A private company retains control and adds investors



TMX THE FUTURE SEE. WE MAKE MARKETS BETTER & EMPOWER BOLD IDEAS.

Sample seed structure for a CPC

	Shares	Price	Investment
Founder/Director A	280,000	\$0.125	\$35,000
Founder/Director B	280,000	\$0.125	\$35,000
Founder/Director C	280,000	\$0.125	\$35,000
Institutional Fund	1,000,000	\$0.125	\$125,000
Total for Seed Investors	1,840,000		\$230,000

TMX THE FUTURE SEE. WE MAKE MARKETS BETTER & EMPOWER BOLD IDEAS.

8

Sample CPC share structure post-IPO

	Shares	Price	Total
Pre-IPO total (seed investors)	1,840,000	\$0.125	\$230,000
CPC IPO	1,200,000	\$0.25	\$300,000
Post-IPO total	3,040,000		\$530,000
Stock options (up to 10%)	304,000		
Broker warrants	120,000		
Total (fully diluted)	3,464,000		



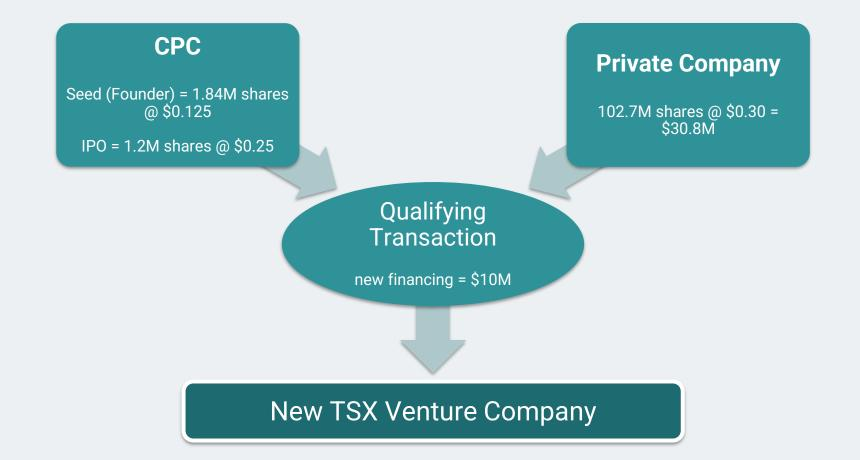
9

Resulting share structure

	Shares	Price	Invested/Valuation	Market @ \$0.30	Ownership
Seed Investors	1,840,000	\$0.125	\$230,000	\$552,000	1.3%
CPC IPO	1,200,000	\$0.25	\$300,000	\$360,000	0.9%
Operating Company	102,666,667	\$0.30	\$30.8M	\$30.8M	73.8%
Private Placement	33,333,333	\$0.30	\$10.0M	\$10.0M	23.9%
Total	139,040,00	\$0.30		\$41,712,000	100%



Sample qualifying transaction





New CPC Policy

We worked hard to bring you an enhanced CPC program

January 1, 2021

Increased Flexibility Reduced Regulatory Burden

> ----

Improved Economics

<u>111</u>

KEY CHANGES

- Maximum gross proceeds increased from \$5M to \$10M.
- Remove the 24-month deadline to complete a QT.
- Subject to disinterested shareholder approval and to the limit as permitted under TSXV policies, allow a finder's fee to be paid to Non-Arm's Length Parties to the CPC.
- CPC escrow requirement revised to a standard 18-month escrow.
- Reduce the minimum number of public shareholders from 200 to 150.

Deal Portal

Unique deal flow access for CPC founders

- Global and Canadian deal flow from TSX/TSXV Business Development team
- Assess transaction quality by contrasting and meeting other companies



CPC founders registered on Deal Portal 240+

Bankers, brokers, and dealmakers registered on Deal Portal New prospect decks uploaded in 2024

61

1,000+

Total deck views by CPC founders and investment bankers in 2024



For more information

RICHARD GOODMAN

Managing Director, Global Capital Development & Business Transformation Toronto Stock Exchange and TSX Venture Exchange Richard.Goodman@tmx.com

cpc@tmx.com



tsx.com/listings tmx.com



The document and the information contained therein are provided "as is" for information purposes only and are not intended to provide investment, financial or other advice, and should not be relied on for any trading, business, financial or other purposes. The information provided is not an invitation to purchase securities listed on Toronto Stock Exchange and/or TSX Venture Exchange. TMX Group Limited and its affiliated companies (collectively, "TMX") do not endorse or recommend any securities referenced in this document. Neither TMX Group Limited, nor any of its affiliated companies or entities, guarantees the completeness of the information contained in this document and we are not responsible for any errors or omissions in, or your use of, or reliance on, the information.

© 2025 TSX Inc. All rights reserved. Do not sell, reproduce or modify this document without TSX Inc.'s prior written consent. TMX, the TMX design, TMX Group, Toronto Stock Exchange, TSX, TSX, Venture Exchange and TSXV are the trademarks of TSX Inc.

